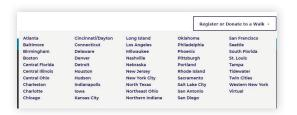


Register yourself

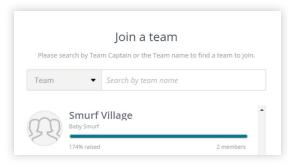
JOIN A TEAM

Eight easy steps to set up your Walk registration

Find your local Walk at walkforpkd.org



Enter your team name and set your personal goal.



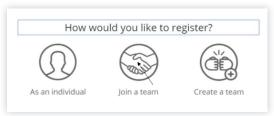
Click on the Register button.



Select your registration type.



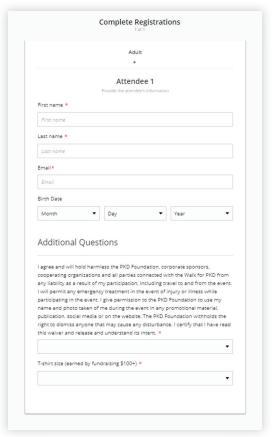
Select "Join a team."



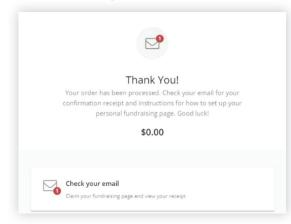
walkforpkd.org 1



Enter your name and email, sign the waiver, and select T-shirt size.



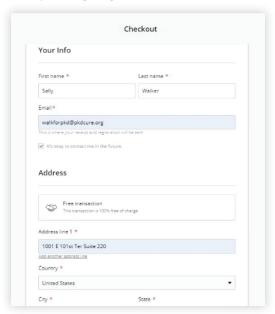
You're registered, but there's one more step!



Check your email for two messages:

- 1. Registration Confirmation email.
- Email with instructions on how to claim and customize your personal fundraising page.

At checkout, enter the name, email, and address of the person completing registration.



FACT

Participants who personalize their page raise three times more than those who don't!

walkforpkd.org 2